





Your boat · Our expertise

NARROWBOAT

ISLANDER

Shell by Harborough Marine Professionally refitted 2010

Length: 50ft 3in Style: Cruiser stern

Year: 1976/2010 Engine: Lister SR3 diesel

Berths: 2

Registration No: CRT 64306

BSS Certificate to 2019

SUMMARY

Full of character & appeal. Having this year received some recommended overplating to the hull sides as well as a complete repaint inside & out, she has certainly been looked after. Professionally re-fitted in 2010, the layout is simple but bright & welcoming; perfectly suited to accommodating two people cruising. Beneath the cruiser deck there is a handsome SR3 Lister diesel engine that was rebuilt in time for her completed refit. At present Islander features hot water available from a Morco instant water heater. There are however, three radiators fitted to port side, at present these have not yet been plumbed in but could be heated either via the back boiler on the Little Wenlock stove, or alternatively by fitting a compact diesel boiler that could take care of central heating with the click of a button. With Islander's sale comes the option of taking over her private, non-residential mooring near the junctions of the Oxford & Grand Union canals.

OFFERED FOR SALE THROUGH ABNB

PRICE: £30,000









ISLANDER



ELECTRIC SUPPLY

12V 65A (est) engine alternator charges 1 x 95Ah (est) engine battery & 3 x 110Ah (new 2016) cabin batteries • Adverc alternator controller ensures efficient recharging of cabin batteries • Additional trickle charging from 1 x 30W & 1 20W solar panels via Chayn Solar Charge Controller (solar panels currently not fitted)• Engine & cabin batteries are separated by a blocking diode, to avoid flattening the engine battery

The 12V cabin system is protected by circuit breakers in a labelled, switched panel

230V circuit installed with one landline connection
• Independent onboard 230V power from batteries via Ring
2.1kW modified sine wave inverter • A selector switch
ensures that only one 230V power source is used at any one
time • Protected by RCD (residual current device) and overload
circuit breakers

ELECTRIC FITTINGS

Lights 12V: 18 stainless steel recessed tungsten downlighters

Power sockets: 230V: 13

WINDOWS & DOORS

9 aluminium framed **windows**, 2 x 42in wide, 2 x 24in wide, 4 x 30in wide, all 21in deep with top drop-back hopper panels

The glazed forward bulkhead carries wooden doors with glazed panels

Side doors are of steel with timber linings • Removable clear panel for both side doors

Aft doors are wooden traditionally panelled & painted

Two set of side doors

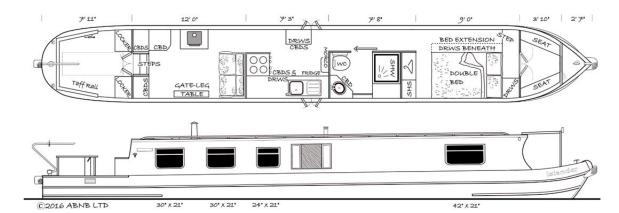
ENGINE

Lister SR3 diesel, 3 cylinders, 23hp at 2,500rpm • Engine built and marinised by Lister with complete rebuild in 2010 • Air cooled

Engine control by single lever (new 2016)
Ventilation is assisted by 2 hull side vents

Instruments: Voltmeter Warning lights: Charge

Fuel in approx 30 gallons integral tank



STERN GEAR & TRANSMISSION

Engine solidly mounted with R&D coupling

Transmission by Lister LH150 hydraulic reversing gear & 2:1 reduction box to a 18in propeller

The **weedhatch** is accessed under the cruiser deck and includes a quick-release lid

Stern tube lubricated by remote screw greaser • An electric bilge pump drains the stern tube sump

STEELWORK & STYLE

6/5/4 plating with flat bottom • Shell in cruiser style

Fittings that are part of the steelwork include:

Raised handrails, inset from the cabin edge • Integral pole & plank rack on cabin roof

- Well deck & cruiser deck seat lockers
- Midship rope stud on cabin roof

(Note plating thickness cannot be measured during ABNB visits and is based on reported information)

DECKS

Aft deck is of steel and is self draining • Well deck is plywood and drains aft to the engine bay • Access to the engine is through a hinged steel hatch in the cruiser deck

2 Perch Stools

Well & aft decks have rubber matting

Steerer sits on steel taff rail

Roof is finished with slip resistant surfaces

TRAD FITTINGS

Traditional fittings include:

Cratch: Glazed board with top plank • Cratch cover held but in poor condition

Brasswork: Tiller & pin

Chrome: 1 folding stirrup step (which makes climbing onto the cabin roof easier)



ISLANDER

SHOWER ROOM

Shower 30in x 32in in cubicle with folding aluminium & acrylic doors

Washbasin in vanity

Thetford C200CS cassette wc with swivel seat and pressbutton flush • 1 spare cassette carried

CABIN HEATING

AGA Little Wenlock 4.7kW solid fuel stove with back boiler set in tiled fireplace (serviced 2015)

3 panel radiators in place but not plumbed in (Eberspacher unit on board but not connected)



Morco D-61B 11.5kW gas instant water

WATER **HEATING**

heater

FINISHES

Curtains are coloured striped, lined & hung on easy glide rails & wooden retainers

Floor is fitted with vinvl wood

FURNISHINGS

BEHIND THE LININGS

Ballast: The underfloor space (probably) contains concrete slabs

Insulation: The cabin is insulated by fibreglass

SLEEPING

2 berths consisting

6ft 6in x 4ft 0in permanent double with interior sprung mattress • Pull-out extension to 4ft 8in wide

WATER SYSTEM

150 gallons (approx) plastic water

Shurflo automatic water pump

H&C supply to stainless steel sink and drainer unit in galley, and to shower room

ALARMS

2 smoke alarms

SEATING & EATING

Freestanding 2 seater settee

2 folding wooden chairs

2 folding wooden stools

Eating at gate-leg table

Eating also on small folding table

COOKER & FRIDGE

Stoves Newhome 8.0kW drop-in cooker

- 4 burners, grill with door front & separate oven
- Flame failure protection & spark ignition

4cu ft 230V fridge

GAS SYSTEM

2 x 6.5kg propane gas cylinders · Manual changeover with single pigtail

STORAGE

	Drawers	Cupboards	Shelves
Bedroom	4	2*	2
Galley	5	4	-
Shower room	-	1	-
Saloon	1	5	1

Aft cabin

* Incl wardrobe:

Also storage under double berth & forward step Utility storage in aft cruiser deck locker

DIMENSIONS

Overall length: 50ft 3in

Foredeck: 2ft 7in Well deck: 3ft 10in

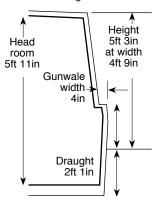
Overall cabin length:

consisting of

Bedroom: 9ft 0in Shower room: 7ft 8in Galley: 7ft 3in 12ft Oin Saloon:

Cruiser deck: 7ft 11in

Max air draught 5ft 11in



This brochure & specification design is the property of and ©2016 **ABNB** LTD Ref: 3015/0620/G

behind all linings (except under the floor)

Hull: Below top rubbing strake coated with bitumen Hull sides above top

rubbing strake in black enamel

Superstructure:

Superstructure is painted areen

Traditional decoration:

Bow carries name panel either side of the stem post, counter carries cream panel

FITTING-OUT

Complete professional refit carried out in 2010, cabin is clean, bright & welcoming with lots of incorporated storage

Linings: Headlining (ceiling), bulkheads (walls) & hull sides all lined in painted plywood boards Cabin sides lined in diagonal pine tongue & groove boards, painted

Furniture: Furniture is custom built plywood units . Doors are pine framed plywood • Galley worktop has laminate worktop with tiled splashbacks

ISLANDER





LICENCE Boat Licence is non-transferable, a new licence will be required.

INVENTORY

On deck items: Tunnel light, navigation lights (not working), horn, lifebuoy
• Fenders: Bow tipcat, counter button, side fenders • Pole & hook on integral rack • Mooring spikes, windlass and hammer

A cabin inventory list will be available when viewing.

CERTIFICATION

A BSS Certificate issued by Michael Allen expires 12/01/2019.

The craft was built prior to the Recreational Craft Directive.

OWNERSHIP HISTORY

At least two private owners from new. Owners hanging up their windlasses.

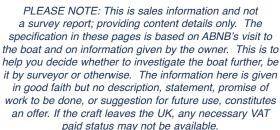
MAINTENANCE HISTORY

Engine: Complete rebuild in 2010 & continued annual servicing by K. Ashworth.

Hull: The boat was last blacked December 2015. The hull has been overplated in December 2015 to meet the recommendations made in a hull survey by Craig Allen, available to read at the ABNB office.

Superstructure: The superstructure was repainted in 2016 by the owner.







LOCATION

ABNB at Crick – 1 mile from M1 J18. Please phone before visiting to ensure this boat is still available.











